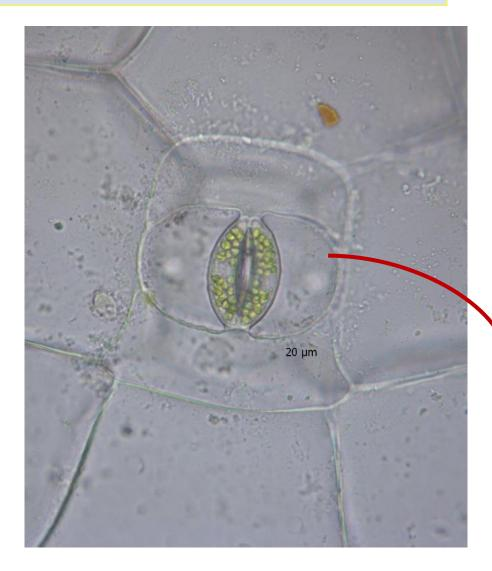
## <u>2019-2020</u> B.255. Plant Histology Lab.

Araş. Gör. Dr. Aydan ACAR ŞAHİN

7th. week

## Amaryllis type stoma



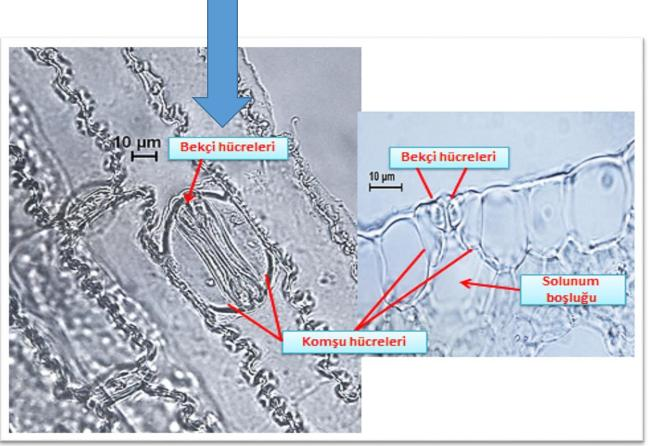


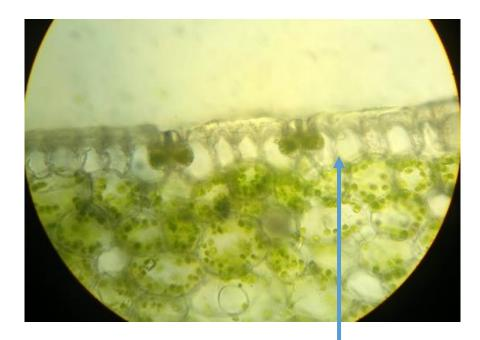
- Subject: Permanent Tissues
- Sub tobic: Dermal tissue/Amaryllis type stomata

## Sp: Rhoeo discolor

 Sec.dir:Superficial section from the lower surface of the leaf and transverisal section

## Graminae type stoma





- Subject: Permanent tissues
- Sub tobic: Gramineae type stomata
- Sp.: Cyperus sp.
- Sec.dir:Superficial section from the lower surface of the leaf and transversal section