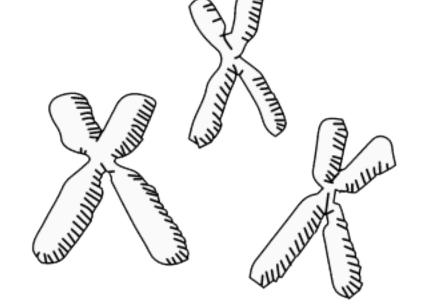





AQS 224 Fish Breeding

Dr. F. Sertel SEÇER





1. Week	Domestication, Genetic Improvement Practices in Aquaculture
2. Week	Selective breeding / production in seafood
3. Week	Theoretical Foundations of Cultivation and Selection
4. Week	Breeding Programs
5. Week	Strategies for Breeding
6. Week	Selection and Mating Design Methods
7. Week	Estimation of Breeding Values
8. Week	Genotype and Environment Interaction
9. Week	Calculating the Selection Response
10. Week	Side Effects in Fish Breeding Practices
11. Week	Biotechnology in Fish Farming
12. Week	Reproduction Techniques in Fish Breeding 1
13. Week	Reproduction Techniques in Fish Breeding 2

Economic Evaluation of Fish Farming

14. Week

9. Week

Calculating the Selection Response

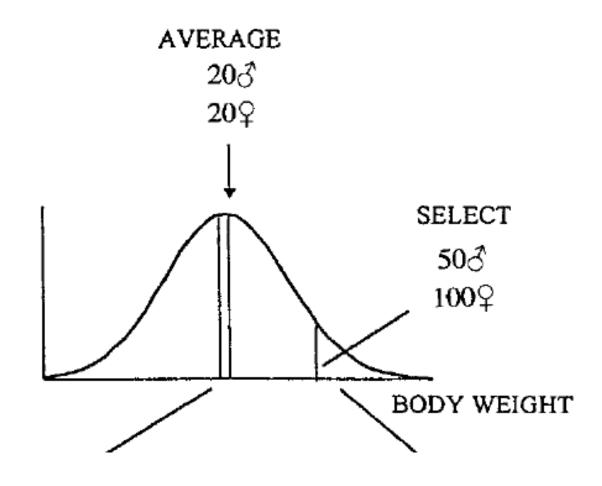
- Control Population
- Average Breeders
- Repeated Matings
- Genetic Trend Analysis

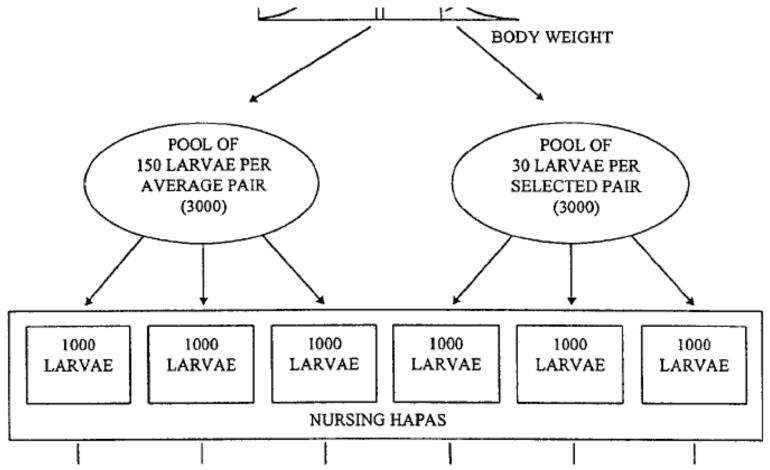
There are several important reasons for why a breeding program should implement methods for monitoring realised genetic gain:

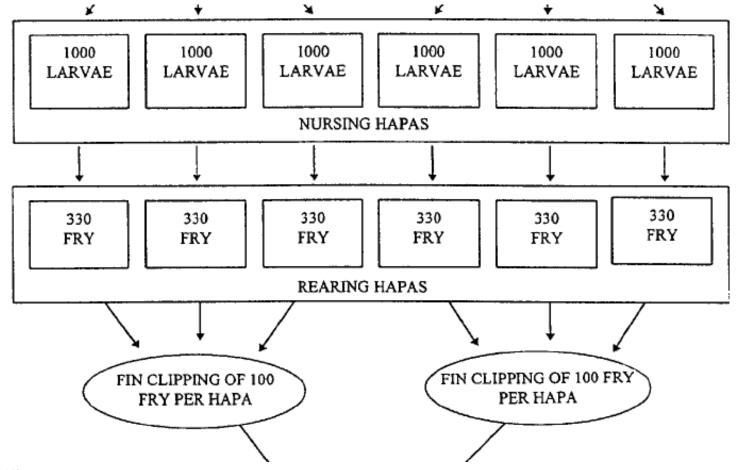
- To document the magnitude of genetic gain for each trait in the breeding goal
- To assess whether the predicted genetic gain is actually being reached
- To identify the main factors responsible if this predicted gain is not reached.

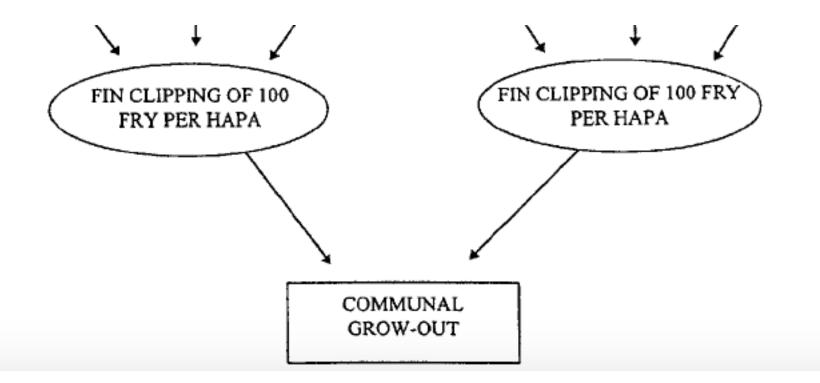
The response to selection (ΔG) is estimated as the difference in mean performance between the selected ($P_{selected}$) and control line ($P_{control}$):

$$\Delta G = P_{\text{selected}} - P_{\text{control}} \tag{11.1}$$









• The difference between the groups will represent half of the genetic gain since the sire represents only half of the genetic contribution:

$$1/2\Delta G = P_2 - P_1 = (G_2 + E_2) - (G_1 + E_1)$$
(11.3)

when $E_1 = E_2$ then

$$1/2\Delta G = G_2 - G_1 \tag{11.4}$$

and

$$\Delta G = 2(G_2 - G_1) \tag{11.5}$$

Reference

• Gjedrem, T., & Baranski, M. (2010). Selective breeding in aquaculture: an introduction (Vol. 10). Springer Science & Business Media.